

SCAN TO DOWNLOAD THE E-BROCHURE

> Honda Cars Philippines Inc. reserves the right to change or modify equipment or specifications any time without prior notice. Details colors, descriptions, and illustrations are for information purposes only. Specifications or equipment may vary in some countries, please check with your nearest Honda Cars dealer.

Philippines, October 2024











### **BRAVE THE** STYLE

The Honda BR-V brings style to another level with the perfect combination of dynamic design and functionality. It has eye-catching LED headlights with Daytime Running Lights that brighten the road ahead. LED foglights<sup>3</sup> add a boost of brightness to improve visibility in low lighting conditions. The 17-inch alloy wheels<sup>3</sup> enhance its stylish exterior from the ground up.

BR-V

and the second second



Rear Combination Lights with LED Taillights

Chrome Door Handles<sup>2</sup>



17" Alloy Wheels<sup>3</sup>

Gloss Black Front Grille<sup>1</sup>

LED Headlights with Daytime Running Lights





# LUXURY

seats for better visibility of the road with the Manual Height Seat Adjuster.





Apple CarPlay & Android Auto





Premium Leather Seats<sup>2</sup>

Height Adjuster

### **BRAVE THE** COMFORT

Designed with three rows, the Honda BR-V can fit seven adults comfortably with room for more. All your cargo carrying needs will be fulfilled with the adaptable cargo space. Make room for larger cargo with the second and third row folded down flat for maximum cargo capacity.






### **BRAVE THE UNEXPECTED**

The Honda BR-V features the advanced collision-free system to date: Honda SENSING. With a state-of-the-art wide-angle camera and a high speed image processing chip, the field of vision is wider, so the system detects the situation in front much faster.





#### ACC

The Adaptive Cruise Control or ACC is perfect for long drives as it lessens your fatigue by maintaining the distance based on the car in front of you, braking and accelerating as needed.



Auto High-Beam or AHB allows you to automatically turn on the high beams when there are no other vehicles ahead and lower your beam appropriately when encountering oncoming traffic.




#### LCDN

Lead Car Departure Notification System or LCDN keeps you informed by alerting when the car in front you has moved ahead from a standstill.



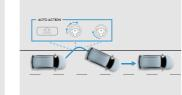
#### CMBS

Collision Mitigation Braking System or CMBS helps to warn, mitigate collision, or lessen the severity of the frontal collision.



#### LKAS

Lane Keeping Assist System or LKAS keeps the vehicle at the center of the visible road lanes and in the best driving position as it guides you to follow the flow of the road.



#### RDM with LDW

Road Departure Mitigation with Lane Departure Warning or RDM with LDW helps you avoid collision by providing audible and visual warning whenever the car swerves to the other lane without the proper use of signal lights, while the LDW or Lane Departure warning notifies you when going off course.

## **BRAVE THE SAFETY**



Rated 5-star by ASEAN NCAP, the Honda BR-V's dual SRS, side and side curtain airbags add peace of mind to your journeys. Signal right and a small camera displays live video on the 7-inch display, revealing a wider view of the road with the Honda LaneWatch<sup>1</sup> feature. While the rear bumper has integrated parking sensors that detect objects close to the rear of the vehicle.

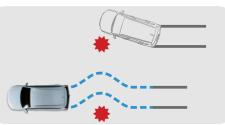




Hill Start Assist (HSA)



Vehicle Stability Assist (VSA)



Anti-lock Braking System (ABS) with Electronic Brake Distribution (EBD)



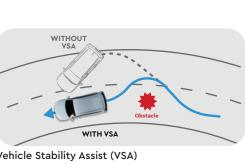
**Reverse Camera with Guidelines** 



Honda LaneWatch<sup>1</sup>



GCON Body Structure



### **BRAVE THE** INNOVATION

Wherever your destination is, the Honda BR-V comes with innovations that provide comfort for everyone aboard. Lock and unlock the doors without ever taking your key fob out of your pocket or bag with Smart Entry<sup>2</sup> and Walkaway Auto Door Lock<sup>1</sup>. Reverse and park with confidence with the ability to clearly see what's behind you with the Rear View Camera. The Honda BR-V adds extra peace of mind with the rear seat reminder<sup>1</sup> to ensure that no one or nothing is left behind.



Smart Entry System<sup>2</sup>





Walk-away Auto Door Lock<sup>1</sup>





6-Speaker Sound System<sup>2</sup>



Rear Parking Sensors<sup>2</sup>

Rear Seat Reminder<sup>1</sup>

Paddle Shifters<sup>1</sup>

<sup>1</sup>Exclusive to VX <sup>2</sup> Exclusive to VX and V <sup>3</sup>Except S MT


### **BRAVE THE** POWER

Powered by a class-leading engine, the Honda BR-V delivers 121PS maximum engine power for a smooth, effortless drive. With its powerful but fuel-efficient engine, you can go the distance for less.













Continuously Variable Transmission CVT<sup>3</sup>

1.5L DOHC i-VTEC In-line





#### 1.5 VX CVT

Honda SENSING Honda LaneWatch Side Curtain Airbags Rear Seat Reminder Paddle Shifters Walk-away Auto Door Lock

### 1.5 V CVT

Leather Seats Smart Entry **Rear Parking Sensors** Tonneau Cover Auto Airconditioning System Tweeters

### 1.5 S CVT

17" Alloy Wheels One Push Start System Remote Engine Start LED Fog Lights Shark Fin Antenna Continuously Variable Transmission

### 1.5 S MT

Manual Transmission 16" Steel Wheels Apple CarPlay & Android Auto 7" Display Audio LED Headlights Reverse Camera with Guidelines



Door Handle Protector











**Color Options:** 



Premium Opal White Silver Pearl (VX & V)

#### Honda Genuine Accessories





Tailgate Garnish

Exhaust Pipe Finisher

Door Mirror Garnish

Seat Back Protector

| TANAATI                 |                               | 1.5 TX OTT Holida OLIVOING             | 1.51 011                              | 1.50001    | 1.50 MT        |
|-------------------------|-------------------------------|----------------------------------------|---------------------------------------|------------|----------------|
| DIMENSIONS / V          | NEIGHT                        |                                        |                                       |            |                |
| Dimensions              | Length mm                     |                                        | 4.4                                   | 490        |                |
|                         | Width mm                      | 1,780                                  |                                       |            |                |
|                         | Height mm                     | 1,780                                  |                                       |            |                |
|                         |                               |                                        |                                       |            | 1,001          |
| Wheelbase               | m                             |                                        |                                       | 700        |                |
| Tread                   | Front/Rear mm                 | 1,540                                  |                                       |            |                |
| Ground Cleara           | nce mm                        | 207                                    |                                       |            |                |
| Turning Radius          | s m                           | 5.3 (at center)                        |                                       |            |                |
| Curb Weight             | kg                            | 1,298                                  | 1,291                                 | 1,264      | 1,241          |
|                         | y 2nd & 3rd Row Folded liters |                                        |                                       | 132        |                |
| ourgo oupeou            | 3rd Row Folded liters         |                                        | -1-                                   |            |                |
|                         |                               | 530                                    |                                       |            |                |
|                         | Behind 3rd Row liters         | 244                                    |                                       |            |                |
| Seating Capac           |                               | 7                                      |                                       |            |                |
| ENGINE / TRAN           | SMISSION                      |                                        |                                       |            |                |
| Drive System            |                               | Front Wheel Drive                      |                                       |            |                |
| Engine Type             |                               | 1.5L i-VTEC DOHC In-line 4-cylinder    |                                       |            |                |
| Fuel Supply Sy          | edem.                         | Programmed Fuel Injection (PGM-FI)     |                                       |            |                |
|                         |                               | 1.498                                  |                                       |            |                |
| Engine Displacement cc  |                               |                                        |                                       |            |                |
| Power kW (ps) / rpm     |                               | 89 (121) / 6,600                       |                                       |            |                |
| Torque N-m (kg-m) / rpm |                               | 145 (14.8) / 4,300                     |                                       |            |                |
| Drive-by-Wire           |                               | 0                                      |                                       |            |                |
| Transmission            |                               | C                                      | ontinuously Variable Transmission (C\ | /T)        | 6-speed Manual |
| Paddle Shifters         |                               | 0                                      |                                       |            |                |
| AT Shiftlock            |                               | -                                      | 0                                     |            | -              |
|                         |                               |                                        |                                       | -          |                |
| Fuel Tank Cap           |                               |                                        |                                       | 12         |                |
| Recommended Fuel        |                               | Petrol, 91 RON                         |                                       |            |                |
| Emission Rating         |                               | EURO 4                                 |                                       |            |                |
| Bioethanol Cor          |                               |                                        | up to                                 | 10%        |                |
| SUSPENSION A            |                               | ·                                      |                                       |            |                |
| Suspension              | Front                         | MarDharpen Strif                       |                                       |            |                |
| Juspension              | Rear                          | MacPherson Strut                       |                                       |            |                |
| Brake                   |                               | Torsion Beam                           |                                       |            |                |
|                         | Front                         | Ventilated Disks                       |                                       |            |                |
|                         | Rear                          | Drum                                   |                                       |            |                |
| Parking Brake           |                               |                                        | Hand                                  | Brake      |                |
| STEERING                |                               |                                        |                                       |            |                |
| Gear Type               |                               | Rack & Pinion                          |                                       |            |                |
| Power Steering          |                               | Electric Power Steering (EPS)          |                                       |            |                |
|                         |                               |                                        |                                       |            |                |
| Steering Whee           |                               | Leather Urethane                       |                                       |            |                |
|                         | Steering Wheel Controls       | Mode, Volume & Channel                 |                                       |            |                |
|                         | Adjustment                    | Tit                                    |                                       |            |                |
| Eco-Coaching            |                               |                                        | (                                     | D          |                |
| EXTERIOR                |                               |                                        |                                       |            |                |
| Lights                  | Headlights                    |                                        | Full                                  | LED        |                |
|                         | Auto On/Off                   | 0 .                                    |                                       |            |                |
|                         |                               |                                        |                                       |            |                |
|                         | LED Daytime Running Lights    | 0                                      |                                       |            |                |
|                         | Fog Lights                    | LED -                                  |                                       |            |                |
|                         | Side Turn Signal Lights       | Door Mirror Integrated (LED)           |                                       |            |                |
|                         | Tail Lamp                     | LED                                    |                                       |            |                |
|                         | High-Mount Stop Lamp          | LED                                    |                                       |            |                |
|                         | Front Grille                  | Gloss Black Black                      |                                       |            |                |
|                         | Bumper Skid Garnish           | Gloss Black Black Black                |                                       |            |                |
|                         |                               |                                        |                                       |            |                |
|                         | Door Mirror Adjustment        | Power Ad                               |                                       |            |                |
|                         | Door Handles                  | Chrome                                 |                                       | Body Color |                |
|                         | Side Sill Garnish             | Silver Paint                           |                                       | Black      |                |
| Door Mirrors            | Color                         | Body Color                             |                                       |            |                |
|                         | Adjustment                    | Power Adjustable                       |                                       |            |                |
|                         | Power Folding                 | Power Adjustable -                     |                                       |            |                |
| 147                     |                               |                                        |                                       |            |                |
| Wipers                  | Front                         | Intermittent with Washer               |                                       |            |                |
|                         | Rear Windshield Defogger      | 0                                      |                                       |            |                |
|                         | Rear Wiper                    | Standard with Washer                   |                                       |            |                |
| Exhaust Pipe            |                               | Single Exhaust                         |                                       |            |                |
| Antenna                 |                               | Shark Fin Micro Pole                   |                                       |            |                |
| Roof Rail               |                               |                                        |                                       |            | mildio Pole    |
|                         |                               | 0                                      |                                       |            |                |
| Tires & Wheels          | Wheel Size and Type           | 17 x 7J Aloy Wheel 16 x 7J Steel Wheel |                                       |            |                |
|                         | Tire Size                     | 215/55R17 94V 215/80R16 95H            |                                       |            |                |
|                         | Spare Tire                    |                                        | 250/60F                               | R16 95H    |                |
|                         |                               | 250/60R16 95H                          |                                       |            |                |

ear View Mirr ower Window O (with Auto Up/Down fo oat Hanger Driver Seat Front Passenger Seat Driver & Front Passenger Cup Holder Bottle Holder With Height Adjuster 60:40 Split with One-Touch Tumble alk Away Auto Lo Speed Sensing Auto Door Lock eat Belt Reminder Driver and Fr Vehicle Stability Assist (VSA ill Start Assist (HSA ergency Stop Sign Auto High Beam Collision Mitigation Braking Syste ne Keep Assist Syster

O Standard Honda Cars Philippines, Inc. reserves the right to change or modify equipment or specifications at any time without prior notice. Details, colors, description and illustrations are for information purposes only. As specifications or any equipment may vary in some countries, please check with your nearest Honda dealer. Not Available



Meteoroid Gray Metallic



Crystal Black Pearl (V & S CVT)





Lunar Silver Metallic

Tafetta White (S CVT & MT)

#### The Honda BR-V Specification